
Drawing Dinosaurs For Kids: The Ultimate Step-by-Step Guide for Young Explorers

Ignite Your Child's Imagination with Dinosaurs Unleashed on Paper!

Welcome to the enchanting world of dinosaur drawing for kids! This comprehensive guide will transform your little ones into dinosaur-drawing masters, unlocking a realm of creativity and imagination. With our easy-to-follow, step-by-step instructions, every child can embark on a prehistoric adventure, bringing their favorite dinosaurs to life on paper.



Drawing Dinosaurs for Kids - A step by step dinosaur drawing guide for kids (How to Draw Series Book 5)

by John Davidson

 $\bigstar \bigstar \bigstar \bigstar \bigstar 4.7$ out of 5 Language : English File size : 6822 KB Text-to-Speech : Enabled Screen Reader : Supported Enhanced typesetting: Enabled Print length : 143 pages Lending : Enabled Item Weight : 7.5 ounces



Why Dinosaur Drawing is a Roaring Success for Kids

 Enhances Fine Motor Skills: Drawing requires precise hand movements, improving dexterity and coordination.

- Boosts Cognitive Development: Dinosaurs stimulate curiosity, fostering problem-solving and critical thinking abilities.
- Cultivates Imagination and Creativity: Drawing dinosaurs allows kids to express themselves and explore their unique perspectives.
- Promotes Relaxation and Focus: The act of drawing has a calming effect, enhancing concentration and reducing stress.
- Inspires a Love for Learning: Dinosaurs provide a gateway to explore paleontology, history, and natural sciences.

Step into a Dinosaur's World: Your Essential Drawing Tools

Before embarking on your dinosaur drawing expedition, gather these trusty tools:

- Pencils: A variety of pencils (HB, 2B, 4B) provide different shades and textures for realistic drawings.
- Eraser: A good eraser is essential for refining and perfecting your sketches.
- Paper: High-quality drawing paper will enhance the vibrancy and texture of your creations.
- Sharpener: Keep your pencils sharp for precise and detailed drawings.

Unleash Your Inner Dinosaur Artist: Step-by-Step Drawing Instructions

Now, let's embark on the thrilling adventure of drawing some of the most iconic dinosaurs:

1. Mighty Tyrannosaurus Rex

- 1. Start with an oval for the head and a large circle for the body.
- 2. Draw the powerful jaws with sharp teeth.
- 3. Add the muscular neck and thick legs.
- 4. Don't forget the tiny arms and the long, powerful tail.

2. Gigantic Triceratops

- 1. Begin with a large circle for the body and a smaller circle for the head.
- 2. Draw the distinctive frill around the head.
- 3. Add the three horns on the frill.
- 4. Sketch the sturdy legs and the long tail.

3. Agile Velociraptor

- 1. Draw a small oval for the head and a larger circle for the body.
- 2. Add the large eyes and the sharp beak.
- 3. Sketch the sleek body and powerful legs.
- 4. Don't forget the distinctive sickle-shaped claw on each foot.

4. Majestic Brachiosaurus

- 1. Start with a large circle for the body and a smaller circle for the head.
- 2. Draw the long, slender neck and the massive head.
- 3. Add the sturdy legs and the long, sweeping tail.
- 4. Don't forget the nostrils and the large, leaf-shaped teeth.

5. Fearsome Stegosaurus

- 1. Begin with an oval for the body and a smaller circle for the head.
- 2. Draw the diamond-shaped plates along the back.
- 3. Add the powerful legs and the long tail with spikes.
- 4. Don't forget the beak-like mouth and the small, rounded eyes.

Beyond the Basics: Advanced Drawing Techniques for Budding Artists

Once your child has mastered the basics, introduce them to advanced techniques that will elevate their dinosaur drawings:

- Shading and Blending: Use pencils with different shades to create depth and textures.
- Perspective Drawing: Teach them how to draw dinosaurs in different angles and distances.
- Backgrounds and Landscapes: Encourage them to include backgrounds to enhance the realism of their drawings.
- Movement and Action: Guide them in drawing dinosaurs in motion, capturing their dynamic postures.

Unleashing the Power of Imagination: Creative Drawing Ideas

Inspire your little artists to explore their creativity with these engaging ideas:

 Create a Dinosaur Comic Strip: Encourage them to tell a story through a series of dinosaur drawings.

- Design a Dinosaur Kingdom: Let them imagine and draw their own dinosaur-filled landscapes and habitats.
- Invent a New Dinosaur: Challenge them to create their own unique dinosaur species with distinctive features.
- Animate Their Dinosaurs: Guide them in drawing dinosaurs in different poses and creating simple animations.

: Empowering Your Child's Inner Dinosaur Artist

With this comprehensive dinosaur drawing guide, your child is now equipped with all the tools and knowledge to become a true dinosaur drawing master. Encourage their creativity, foster their imagination, and watch their dinosaurs roar to life on paper. The world of dinosaurs awaits their colorful creations, so let their artistic journey begin!




Drawing Dinosaurs for Kids - A step by step dinosaur drawing guide for kids (How to Draw Series Book 5)

by John Davidson


★ ★ ★ ★ ★ 4.7 out of 5 Language : English : 6822 KB File size Text-to-Speech : Enabled Screen Reader : Supported Enhanced typesetting: Enabled Print length : 143 pages Lending : Enabled Item Weight : 7.5 ounces





Take Your Marketing Business Into The Next Level

Are you ready to take your marketing business to the next level? If so, then you need to read this guide. In this guide, you will learn everything...



From Fourier to Cauchy-Riemann: Geometry Cornerstones

From Fourier to Cauchy-Riemann: Geometry Cornerstones is a comprehensive and engaging guide to the fundamental principles of geometry, with a special focus on the Fourier...